DAILY COTTON REPORT

18 Mar 2024

- COTTON
- COCUDAKL
- KAPAS

Kedia Stock & Commodities Research Pvt. Ltd.



Research Advisory | White Labelling | Digital Marketing

DAILY COTTON UPDATE

18 Mar 2024

KEDIA ADVISORY

Cotton Complex

Commodity	Expiry	Open	High	Low	Close	% Change
COTTONCANDY	28-Mar-24	61820.00	61820.00	61000.00	61200.00	-0.46
COCUDAKL	19-Apr-24	2,710.00	2,720.00	2,633.00	2,660.00	-1.81
COCUDAKL	20-May-24	2,728.00	2,750.00	2,675.00	2,695.00	-1.82
COCODARL	20-1viQy-24	2,720.00	2,7 30.00	2,873.00	2,873.00	-1.02
KAPAS	30-Apr-24	1,605.00	1,611.00	1,587.00	1,589.00	-1.33

International Rates


Commodity	Price	Open	High	Low	% Chg
US COTTON	95.31	93.90	95.40	93.90	1.44
ZCE COTTON	15975.00	15975.00	16030.00	15905.00	0.60
ZCE COTTON YARN	21585.00	21585.00	21585.00	21585.00	5.24
USDINR	82.99	82.99	82.86	82.88	0.02

Cotton candy prices experienced a decline of -0.81% yesterday, settling at 61480, primarily driven by increased crop production forecasts by the Cotton Corporation of India (CCPC) for the current season. The upward revision in crop production expectations, coupled with lower demand from mills, exerted downward pressure on ICE prices for cotton. Additionally, Cotton Australia raised its production estimate for the year, further adding to supply expectations. In the U.S., cotton production forecasts for the current season were lowered based on recent reports, leading to reduced ending stocks projections. However, global cotton supply and demand estimates for 2023/24 showed higher production, consumption, and trade, but lower ending stocks. Despite lower stocks, the Southern India Mills' Association (SIMA) cautioned against panic buying, noting recent price hikes in the domestic market. Increased capacity utilization at mills and rising export contracts indicate strong demand, although concerns over domestic prices nearing international levels may impact export demand in the future. Technically, the cotton candy market observed long liquidation, with open interest remaining unchanged. Despite this, prices declined by -500 rupees. Currently, cotton candy finds support at 61200, with a potential downside test of 60910. Resistance is expected at 61900, with a breakout possibly leading to a test of 62310.

Disclaimer: http://bit.ly/2ziDavw



/ 💟 /k





Spot Rates

Commodity	Location	Price	% Chg
29 mm Cotton	राजकोट	29,429.55	-0.38
29 mm Cotton	कादी	29,607.00	0.05

Open Interest Snapshot

Commodity	Expiry	% Change	% Oi Change	Oi Status
COTTONCANDY	28-Mar-24	-0.46	-2.75	Long Liquidation

Technical Chart



SELL COTTONCANDY MAR @ 61500 SL 61800 TGT 60700-60300. MCX

Trading Levels							
Commodity	Expiry	Close	R2	R 1	PP	S1	S2
COTTONCANDY	28-Mar-24	61200.00	62160.00	61680.00	61340.00	60860.00	60520.00

Disclaimer: http://bit.ly/2ziDavw



Spot Rates

Commodity	Location	Price	% Chg
Cotton Seed Oilcake	आकोला	2,749.55	0.01
Cotton Seed Oilcake	कादी	2,772.90	0.07

Open Interest Snapshot

Commodity	Expiry	% Change	% Oi Change	Oi Status
COCUDAKL	19-Apr-24	-1.81	-1.53	Long Liquidation
COCUDAKL	20-May-24	-1.82	14.20	Fresh Selling





BUY COCUDAKL APR @ 2630 SL 2600 TGT 2670-2700. NCDEX

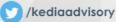
Commodity	Expiry	Close	R2	R1	РР	S1	\$2
COCUDAKL	19-Apr-24	2,660.00	2758.00	2671.00	2671.00	2622.00	2584.00
COCUDAKL	20-May-24	2,695.00	2782.00	2707.00	2707.00	2664.00	2632.00


Trading Levels

Disclaimer: http://bit.ly/2ziDavw



in @kediaadvisory







Spot Rates

Commodity	Location	Price	% Chg
Kapas	राजकोट	1,521.00	-0.39
Kapas	कादी	1,544.30	0.54

Open Interest Snapshot

Commodity	Expiry	% Change	% Oi Change	Oi Status
KAPAS	30-Apr-24	-1.33	-0.23	Fresh Selling



Technical Chart


BUY KAPAS APR @ 1580 SL 1560 TGT 1600-1620. NCDEX

Tra	ding	Leve	ls
	<u> </u>		

Commodity	Expiry	Close	R2	R1	PP	S1	S2
KAPAS	30-Apr-24	1,589.00	1620.00	1605.00	1596.00	1581.00	1572.00

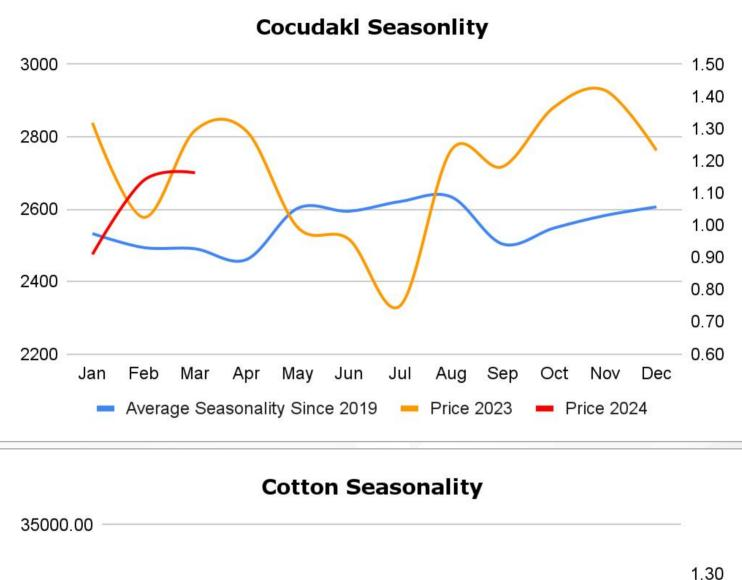


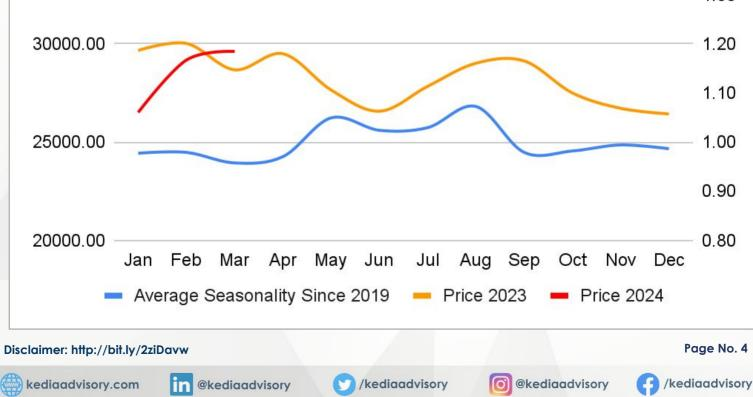




Seasonality 18 Mar 2024

KEDIA ADVISORY







DISCLAIMER

This Report is prepared and distributed by Kedia Stocks & Commodities Research Pvt Ltd. Our SEBI REGISTRATION NUMBER - INH000006156. for information purposes only. The recommendations, if any, made herein are expressions of views and/or opinions and should not be deemed or construed to be neither advice for the purpose of purchase or sale through KSCRPL nor any solicitation or offering of any investment /trading opportunity. These information/opinions/ views are not meant to serve as a professional investment guide for the readers. No action is solicited based upon the information provided herein. Recipients of this Report should rely on information/data arising out of their own investigations. Readers are advised to seek independent professional advice and arrive at an informed trading/investment decision before executing any trades or making any investments. This Report has been prepared on the basis of publicly available information, internally developed data and other sources believed by KSCRPL to be reliable. KSCRPL or its directors, employees, affiliates or representatives do not assume any responsibility for or warrant the accuracy, completeness, adequacy and reliability of such information/opinions/ views. While due care has been taken to ensure that the disclosures and opinions given are fair and reasonable, none of the directors, employees, affiliates or representatives of KSCRPL shall be liable for any direct, indirect, special, incidental, consequential, punitive or exemplary damages, including lost profits arising in any way whatsoever from the information/opinions/views contained in this Report. The possession, circulation and/or distribution of this Report may be restricted or regulated in certain jurisdictions by appropriate laws. No action has been or will be taken by KSCRPL in any jurisdiction (other than India), where any action for such purpose (s) is required. Accordingly, this Report shall not be possessed, circulated and/ or distributed in any such country or jurisdiction unless such action is in compliance with all applicable laws and regulations of such country or jurisdiction. KSCRPL requires such a recipient to inform himself about and to observe any restrictions at his own expense, without any liability to KSCRPL. Any dispute arising out of this Report shall be subject to the exclusive jurisdiction of the Courts in India.

KEDIA ADVISORY

KEDIA STOCKS & COMMODITIES RESEARCH PVT LTD

Mumbai, India SEBI REGISTRATION NUMBER - INH000006156 For more details, please contact: +91 93234 06035 / 96195 51022 Email: info@kediaadvisory.com

Regd.Off.: 1, 2, 3 & 4, 1st Floor, Tulip Bldg, Flower Valley Complex, Khadakpada Circle, Kalyan-(W), Mumbai-421301